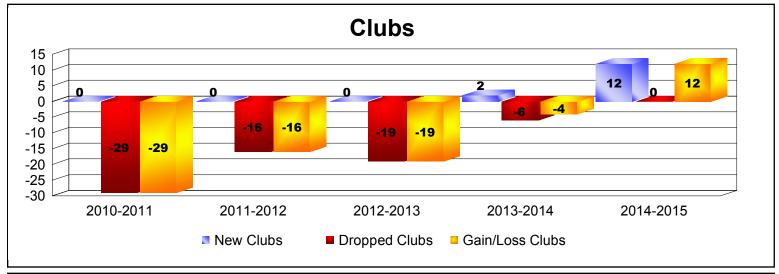
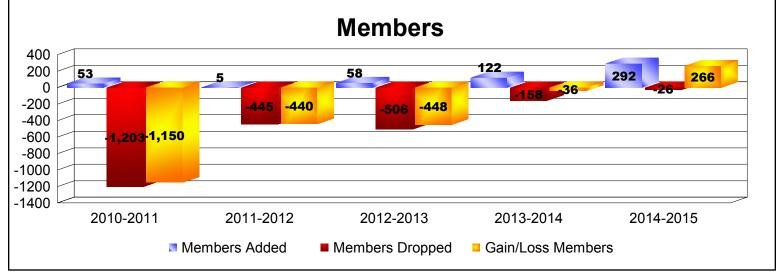
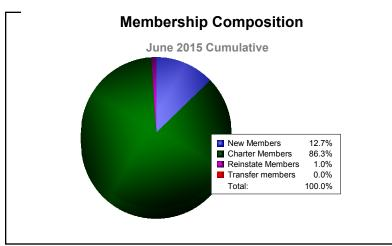
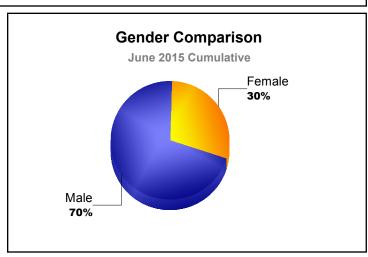
District 305 S1 As of June 2015 Cumulative

Year	New Clubs	Dropped Clubs	Gain/ Loss Clubs	New Members	Charter Members	Reinstate Members	Transfer Members	Total Member Added	Total Members Dropped	Gain/ Loss Members
2010-2011	0	-29	-29	29	0	18	6	53	-1203	-1150
2011-2012	0	-16	-16	4	0	1	0	5	-445	-440
2012-2013	0	-19	-19	35	3	14	6	58	-506	-448
2013-2014	2	-6	-4	74	40	0	8	122	-158	-36
2014-2015	12	0	12	37	252	3	0	292	-26	266
Average	3	-14	-11	36	59	7	4	106	-468	-362









MBR0065 Page 1 of 1 7/23/2015 9:09:30AM